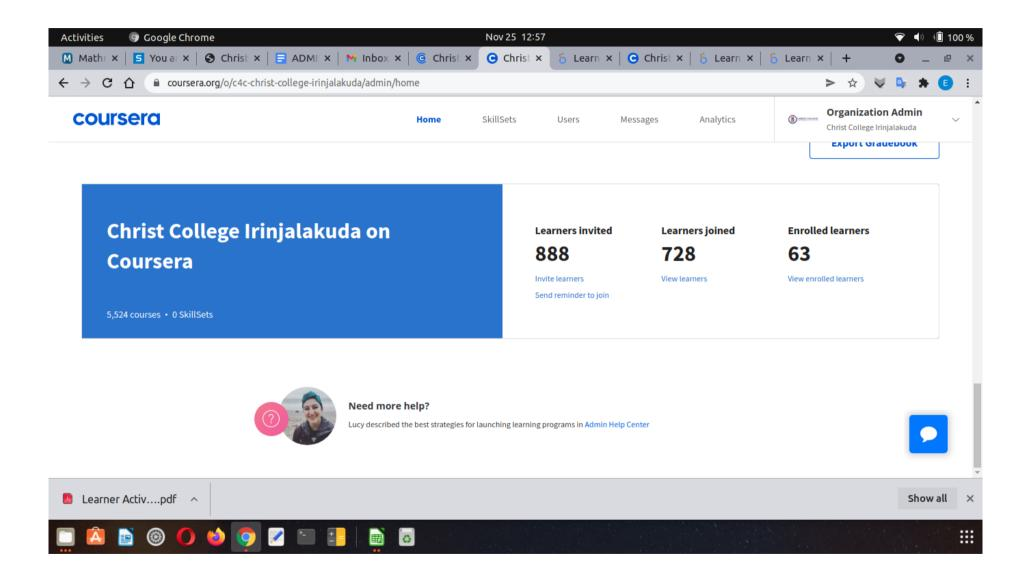
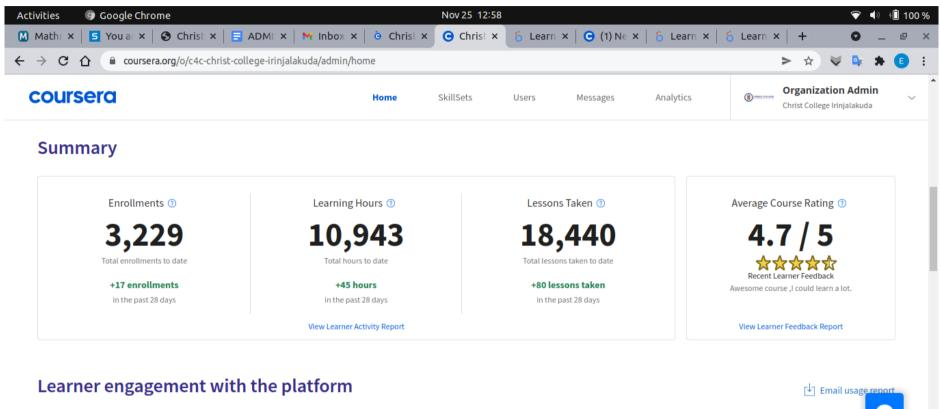
2019-2021




COURSERA COMPLETION REPORT

IQAC CHRIST COLLEGE (AUTONOMOUS), IRINJALAKUDA





This usage overview shows how your contract is being utilized. Visit the Utilization Dashboard to view the complete utilization analytics.



coursera

My Courses | Course Catalog

The usage report for the Coursera learning program was last updated on November 24 at 10:16 PM UTC. These reports are for all time, including expired contracts. To receive data only for active contract, <u>click here</u> and select the option. The programs are as follows: <u>Christ College Irinjalakuda on Coursera</u>. Here is a summary:

Total enrollments	3229
Total unique learners	678
Learners who have enrolled in at least one course	676
Current members	728
Removed members	6
Total unique courses	928
Total course completions	1099
Total verified course completions	1099
Total unique course completers	397
Total estimated hours spent	10942
Learners who have completed 50% of a course	411
Learners who have joined the program but have not enrolled in a course	52
Learners who have enrolled in a course but have not completed any course	281
Learners who have enrolled in 1 course	213
Learners who have completed 1 course	192
Learners who have enrolled in 2 courses	138
Learners who have completed 2 courses	84
Learners who have enrolled in more than 2 courses	327
Learners who have completed more than 2 courses	121